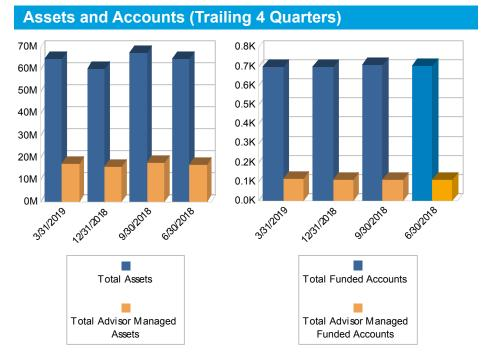


STATE OF WISCONSIN DEF COMP PLAN

Schwab Personal Choice Retirement Account (PCRA) Quarterly Report

As of 3/31/2019

Plan Profile Information	
Plan Type	457B
Total PCRA Assets	\$64,818,541
Total Funded PCRA Accounts	700
Total Roth Assets	\$1,968,422
Total Funded Roth Accounts	62
Total Advisor Managed PCRA Assets	\$17,282,893
Total Advisor Managed Funded PCRA Accounts	116
PCRA Accounts Opened This Quarter	24
PCRA Assets In and Out This Quarter*	-\$1,038,223
Average PCRA Account Balance	\$92,598



^{*} Assets In and Out includes contributions and distributions.

PCRA Participant Profile Information	
Average Participant Age	55
Percent Male Participants	72%
Percent Female Participants	28%

Total Assets by Category	
Cash Investments	\$6,257,372
Equities	\$4,958
ETFs	\$0
Fixed Income	\$0
Mutual Funds	\$58,556,211
Other	\$0

0.9
0.0
0.0
0.0
4.2
0.0
5.0

Average Trades Per Account	
Equities	0.0
ETFs	0.0
Fixed Income	0.0
Mutual Funds	3.4
Other	0.0
Total	3.4

Top 10 Mutual Fund Holdings**					
Name	Category	Symbol	OS*	\$MF Assets	%MF Assets
SCHWAB S&PLAN 500 INDEX FD	Large Capitalization Stock Funds	SWPPX	Υ	\$2,625,530	4.58%
SCHWAB TOTAL STOCK MKT INDEX	Large Capitalization Stock Funds	SWTSX	Υ	\$1,606,314	2.80%
PIMCO INCM INST CL	Taxable Bond Funds	PIMIX	Ν	\$1,266,195	2.21%
PRIMECAP ODYSSEY AGGR GROWTH FD	Small Capitalization Stock Funds	POAGX	Ν	\$698,212	1.22%
SCHWAB INTL INDEX FUND	International	SWISX	Υ	\$632,880	1.10%
AKRE FOCUS FD RETAIL	Large Capitalization Stock Funds	AKREX	Υ	\$621,014	1.08%
DODGE & COX BALANCED FD	Hybrid Funds	DODBX	Ν	\$604,676	1.05%
DODGE & COX INCOME FUND	Taxable Bond Funds	DODIX	Ν	\$578,087	1.01%
OAKMARK INTL FD INV	International	OAKIX	Υ	\$559,017	0.97%
DODGE & COX STOCK FUND	Large Capitalization Stock Funds	DODGX	N	\$548,027	0.96%

Top 10 Fund Families		
Name	\$MF Assets	%MF Assets
SCHWAB	\$8,151,125	14.21%
VANGUARD	\$5,643,231	9.84%
PIMCO FUNDS	\$2,947,670	5.14%
T ROWE PRICE	\$2,847,603	4.97%
DODGE & COX	\$1,886,793	3.29%
OAKMARK	\$1,625,308	2.83%
JANUS	\$1,359,916	2.37%
DOUBLELINE FUNDS	\$1,322,386	2.31%
FIDELITY	\$1,284,350	2.24%
ARTISAN	\$1,257,564	2.19%

Top 40 Fund Families

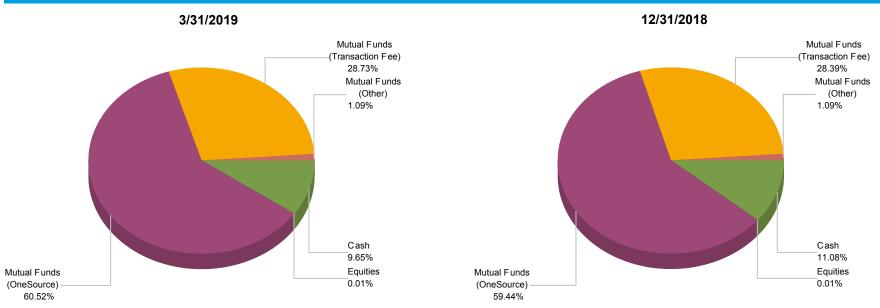
^{**}Top 10 Mutual Funds does not include Money Market Funds.

^{*}OS = OneSource, no-load, no transaction fee.

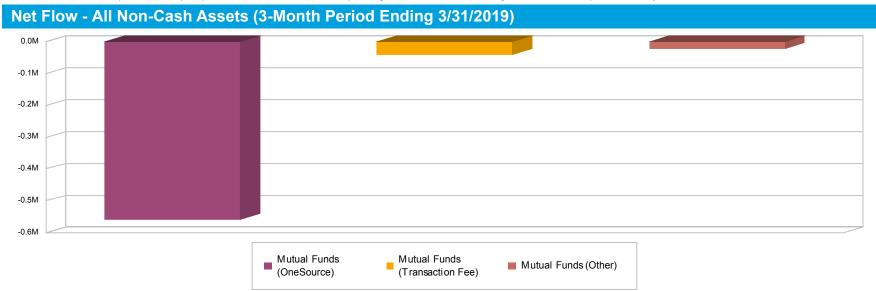
Top 10 Equity Holdings				
Name	Category	Symbol	\$EQ Assets	%EQ Assets
FIRSTHAND TECHNOLOGY VAL	Financials	SVVC	\$4,958	100.00%

*OS = OneSource, no transaction fee.

Market Value Allocation - All Assets (Quarter over Quarter)

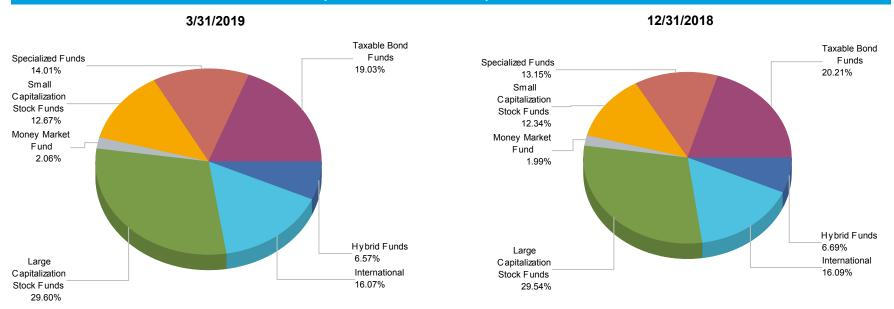


The above charts illustrate the percent of PCRA participant assets in each noted asset class as percentage of total PCRA assets. Percentages are calculated as of quarter-end. Money Market Funds are classified under Mutual Funds.

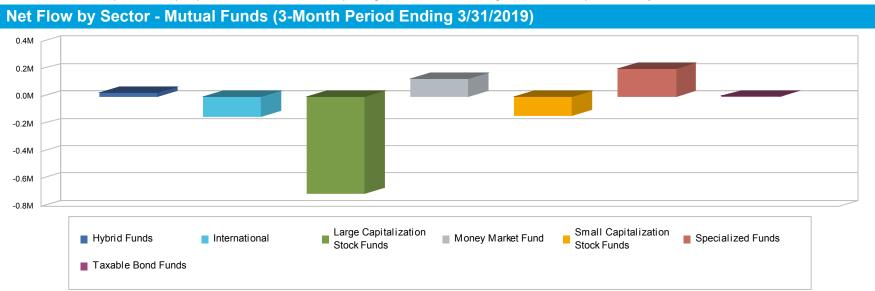


Net Flow is the net of all cash inflows and outflows in and out of financial assets; the performance of an asset or fund is not taken into account, only share redemptions, or outflows, and share purchases, or inflows.

Market Value Allocation - Mutual Funds (Quarter over Quarter)

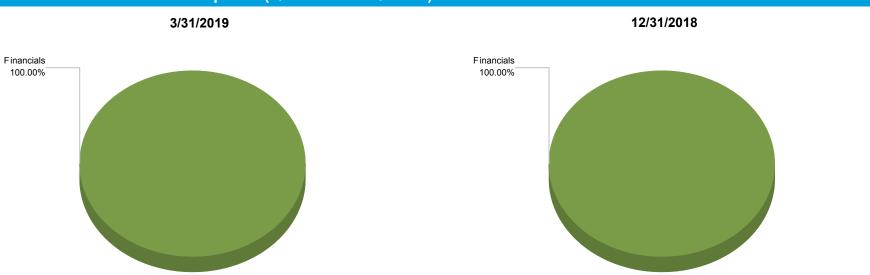


The above charts illustrate the percent of PCRA participant assets in each noted asset class as percentage of total PCRA assets. Percentages are calculated as of quarter-end. Money Market Funds are classified under Mutual Funds.



Net Flow is the net of all cash inflows and outflows in and out of financial assets; the performance of an asset or fund is not taken into account, only share redemptions, or outflows, and share purchases, or inflows.

Market Value Allocation - Equities (Quarter over Quarter)

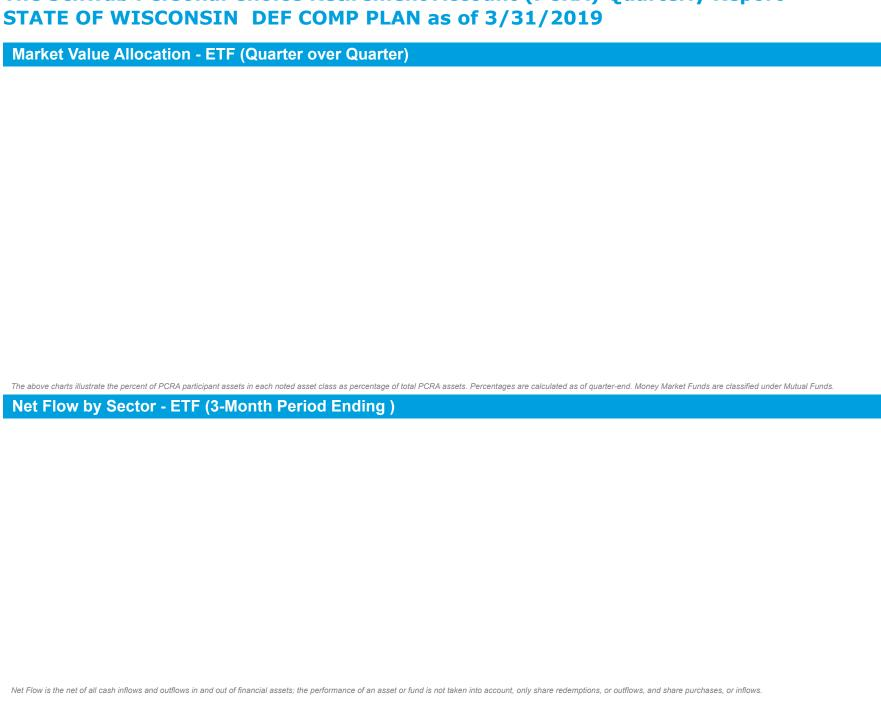


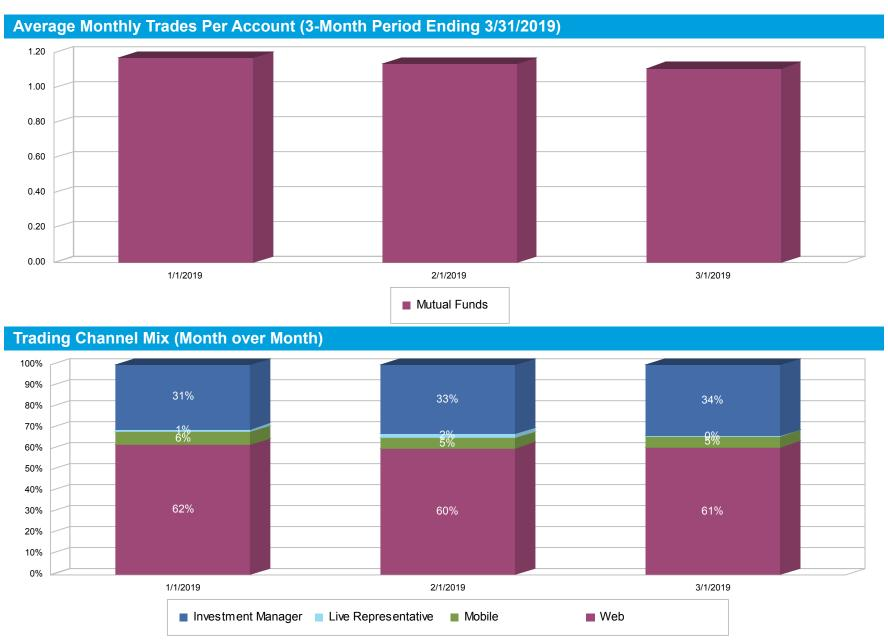
The above charts illustrate the percent of PCRA participant assets in each noted asset class as percentage of total PCRA assets. Percentages are calculated as of quarter-end. Money Market Funds are classified under Mutual Funds.

Net Flow by Sector - Equities (3-Month Period Ending)

Net Flow is the net of all cash inflows and outflows in and out of financial assets; the performance of an asset or fund is not taken into account, only share redemptions, or outflows, and share purchases, or inflows.

The Schwab Personal Choice Retirement Account (PCRA) Quarterly Report





Important Disclosures

Schwab Personal Choice Retirement Account (PCRA) is offered through Charles Schwab & Co., Inc. (Member SIPC), the registered broker/dealer, which also provides other brokerage and custody services to its customers.

For participants who utilize the Personal Choice Retirement Account (PCRA), the following fees and conditions may apply: Schwab's shortterm redemption fee of \$49.95 will be charged on redemption of funds purchased through Schwab's Mutual Fund OneSource® service (and certain other funds with no transaction fee) and held for 90 days or less. Schwab reserves the right to exempt certain funds from this fee, including Schwab Funds®, which may charge a separate redemption fee, and funds that accommodate short-term trading.

Trades in no-load mutual funds available through Mutual Funds OneSource service (including Schwab Funds) as well as certain other funds, are available without transaction fees when placed through schwab.com or our automated phone channels. Schwab reserves the right to change the funds we make available without transaction fees and to reinstate fees on any funds. Funds are also subject to management fees and expenses.

Charles Schwab & Co., Inc., member SIPC, receives remuneration from fund companies for record keeping, shareholder services and other administrative services for shares purchased through its Mutual Fund OneSource service. Schwab also may receive remuneration from transaction fee fund companies for certain administrative services.

This material is for institutional use only.

The information contained herein is obtained from third-party sources and believed to be reliable, but its accuracy or completeness is not guaranteed. This report is for informational purposes only and is not a solicitation, or a recommendation that any particular investor should purchase or sell any particular security.