

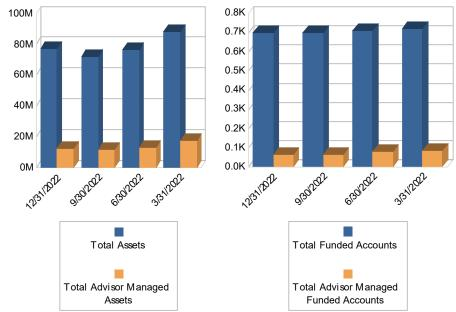
STATE OF WISCONSIN DEF COMP

Schwab Personal Choice Retirement Account (PCRA) Quarterly Report

As of 12/31/2022

Plan Profile Information	
Plan Type	457B
Total PCRA Assets	\$77,165,921
Total Funded PCRA Accounts	697
Total Roth Assets	\$4,068,162
Total Funded Roth Accounts	107
Total Advisor Managed PCRA Assets	\$12,433,676
Total Advisor Managed Funded PCRA Accounts	66
PCRA Accounts Opened This Quarter	9
PCRA Assets In and Out This Quarter*	\$858,792
Average PCRA Account Balance	\$110,712

Assets and Accounts (Trailing 4 Quarters)



^{*} Assets In and Out includes contributions and distributions.

PCRA Participant Profile Information	
Average Participant Age	55
Percent Male Participants	70%
Percent Female Participants	30%

Total Assets by Category	
Cash Investments	\$6,940,802
Equities	\$203
ETFs	\$34,054
Fixed Income	\$0
Mutual Funds	\$70,190,862
Other	\$0

Average Positions Per Account	
Cash Investments	8.0
Equities	0.0
ETFs	0.0
Fixed Income	0.0
Mutual Funds	4.4
Other	0.0
Total	5.3

Average Trades Per Account	
Equities	0.0
ETFs	0.0
Fixed Income	0.0
Mutual Funds	3.7
Other	0.0
Total	3.7

Top 10 Mutual Fund Holdings**					
Name	Category	Symbol	OS*	\$MF Assets	%MF Assets
SCHWAB S&P 500 INDEX	Large Capitalization Stock Funds	SWPPX	Υ	\$4,321,129	6.33%
SCHWAB TOTAL STOCK MARKET INDEX	Large Capitalization Stock Funds	SWTSX	Υ	\$2,001,057	2.93%
PIMCO INCOME INSTL	Taxable Bond Funds	PIMIX	Ν	\$1,638,232	2.40%
SCHWAB INTERNATIONAL INDEX	International	SWISX	Υ	\$1,252,323	1.83%
DODGE & COX STOCK I	Large Capitalization Stock Funds	DODGX	Ν	\$960,001	1.41%
SCHWAB FUNDAMENTAL US LARGE COMPANY IDX	Large Capitalization Stock Funds	SFLNX	Υ	\$803,464	1.18%
DFA DIVERSIFIED FIXED INCOME INSTL	Taxable Bond Funds	DFXIX	Ν	\$774,730	1.13%
COLUMBIA MORTGAGE OPPORTUNITIES INST2	Taxable Bond Funds	CLMVX	Ν	\$756,240	1.11%
AMG YACKTMAN I	Large Capitalization Stock Funds	YACKX	Ν	\$694,857	1.02%
DFA US CORE EQUITY 2 I	Large Capitalization Stock Funds	DFQTX	N	\$683,852	1.00%

Top 10 Fund Families		
Name	\$MF Assets	%MF Assets
SCHWAB	\$11,682,579	17.11%
VANGUARD	\$7,943,622	11.63%
T ROWE PRICE	\$2,929,625	4.29%
PIMCO FUNDS	\$2,925,660	4.28%
FIDELITY	\$2,039,174	2.99%
DODGE & COX	\$1,972,686	2.89%
BLACKROCK	\$1,654,904	2.42%
DFA	\$1,502,256	2.20%
JANUS	\$1,483,463	2.17%
ARTISAN	\$1,208,617	1.77%

^{**}Top 10 Mutual Funds does not include Money Market Funds.

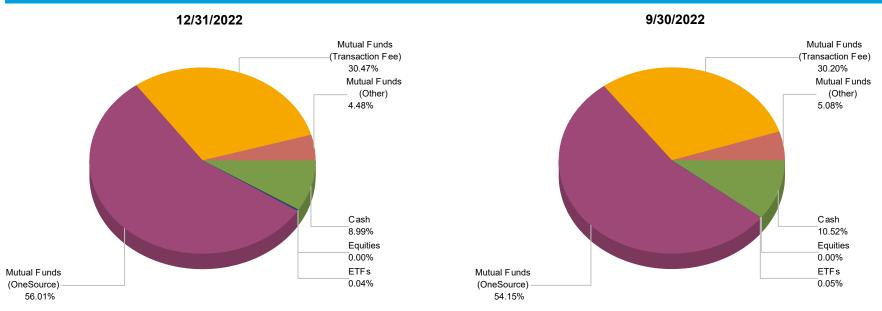
^{*}OS = OneSource, no-load, no transaction fee.

Top 10 Equity Holdings				
Name	Category	Symbol	\$EQ Assets	%EQ Assets
FIRSTHAND TECHNOLOGY VAL	Financials	SVVC	\$203	100.00%

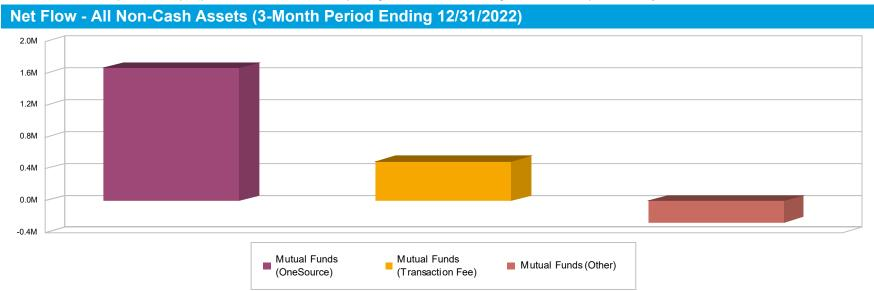
Top 10 ETF Holdings						
Name		Category	Symbol	OS*	\$ETF Assets	%ETF Assets
MOTLEY FOOL GLOBAL	OPPORTUNITIES ETF	International Equity	TMFG	N	\$31,600	92.80%
MOTLEY FOOL MID CAP	GROWTH ETF	US Equity	TMFM	Ν	\$2,453	7.20%

^{*}OS = OneSource, no transaction fee.

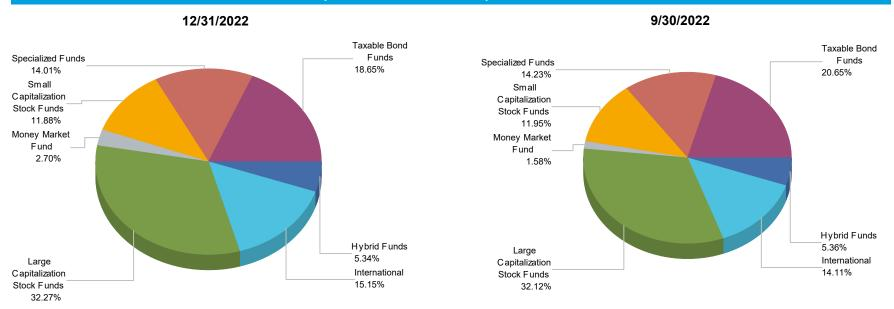
Market Value Allocation - All Assets (Quarter over Quarter)



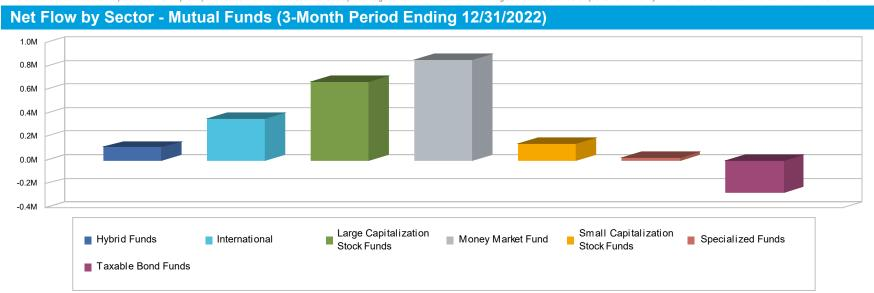
The above charts illustrate the percent of PCRA participant assets in each noted asset class as percentage of total PCRA assets. Percentages are calculated as of quarter-end. Money Market Funds are classified under Mutual Funds.



Market Value Allocation - Mutual Funds (Quarter over Quarter)

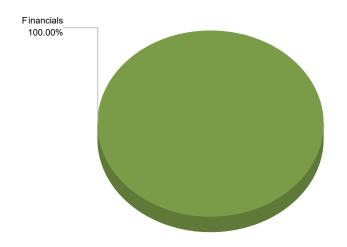


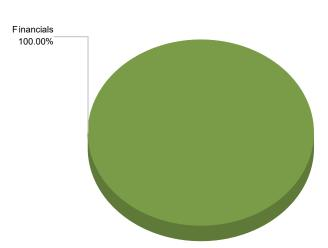
The above charts illustrate the percent of PCRA participant assets in each noted asset class as percentage of total PCRA assets. Percentages are calculated as of quarter-end. Money Market Funds are classified under Mutual Funds.



Market Value Allocation - Equities (Quarter over Quarter)



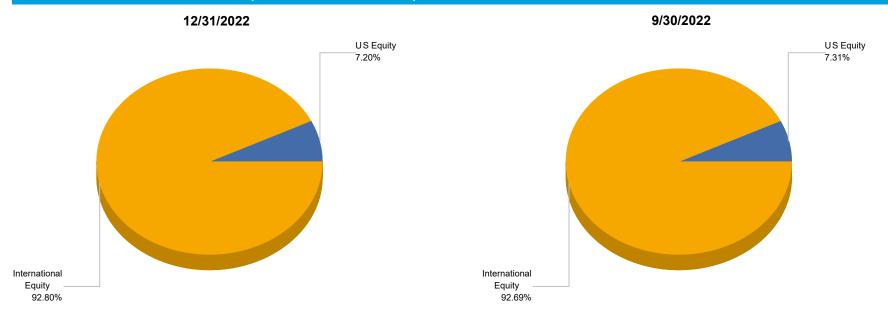




The above charts illustrate the percent of PCRA participant assets in each noted asset class as percentage of total PCRA assets. Percentages are calculated as of quarter-end. Money Market Funds are classified under Mutual Funds.

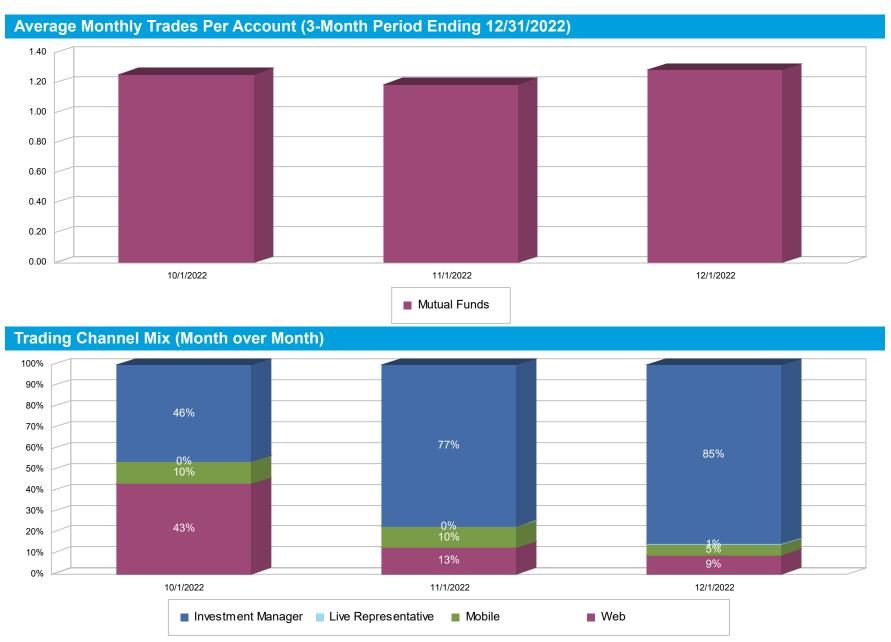
Net Flow by Sector - Equities (3-Month Period Ending)

Market Value Allocation - ETF (Quarter over Quarter)



The above charts illustrate the percent of PCRA participant assets in each noted asset class as percentage of total PCRA assets. Percentages are calculated as of quarter-end. Money Market Funds are classified under Mutual Funds.

Net Flow by Sector - ETF (3-Month Period Ending)



Important Disclosures

Schwab Personal Choice Retirement Account (PCRA) is offered through Charles Schwab & Co., Inc. (Member SIPC), the registered broker/dealer, which also provides other brokerage and custody services to its customers.

For participants who utilize the Personal Choice Retirement Account (PCRA), the following fees and conditions may apply: Schwab's shortterm redemption fee of \$49.95 will be charged on redemption of funds purchased through Schwab's Mutual Fund OneSource® service (and certain other funds with no transaction fee) and held for 90 days or less. Schwab reserves the right to exempt certain funds from this fee, including Schwab Funds®, which may charge a separate redemption fee, and funds that accommodate short-term trading.

Trades in no-load mutual funds available through Mutual Funds OneSource service (including Schwab Funds) as well as certain other funds, are available without transaction fees when placed through schwab.com or our automated phone channels. Schwab reserves the right to change the funds we make available without transaction fees and to reinstate fees on any funds. Funds are also subject to management fees and expenses.

Charles Schwab & Co., Inc., member SIPC, receives remuneration from fund companies for record keeping, shareholder services and other administrative services for shares purchased through its Mutual Fund OneSource service. Schwab also may receive remuneration from transaction fee fund companies for certain administrative services.

This material is for institutional use only.

The information contained herein is obtained from third-party sources and believed to be reliable, but its accuracy or completeness is not guaranteed. This report is for informational purposes only and is not a solicitation, or a recommendation that any particular investor should purchase or sell any particular security.