# 2024 Plan Year Quality Credit

Item 4B – Group Insurance Board

Brian Stamm, Deputy Director
Stephanie Trigsted, Health Care Data Quality and Integrations Analyst
Office of Strategic Health Policy



# Informational item

No Board action is required



## Overview

- 2024 Quality Credit
- Background
- Evaluation process
- Scoring and feedback
- Future phases



# 2024 Quality Credit Results

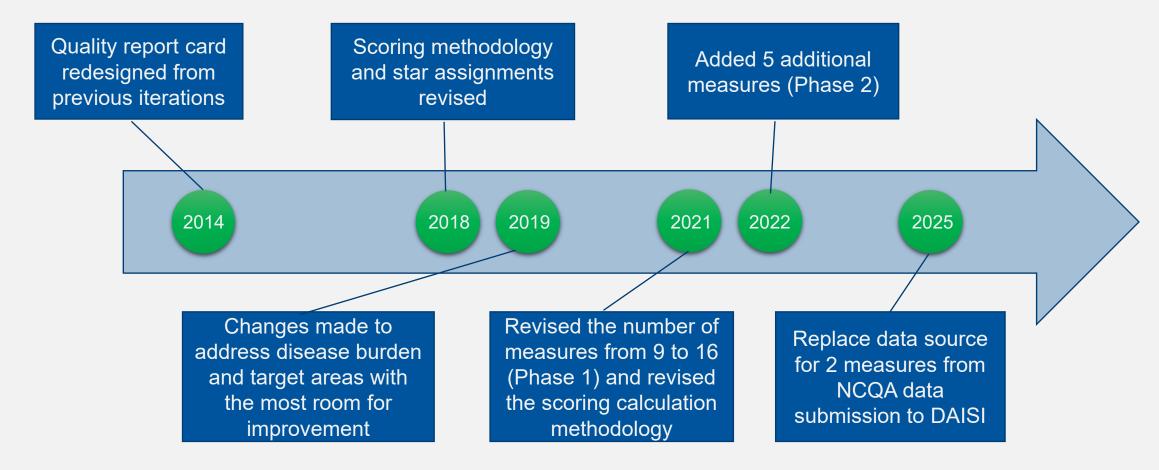
#### 2024 Plan Year Results

Rank	Health Plan	Final Total	% Change from Plan Year 2023
1	Health Plan #4	71.24%	-0.16%
2	Health Plan #8	70.90%	2.61%
3	Health Plan #2	69.82%	1.29%
4	Health Plan #3	69.73%	-1.52%
5	Health Plan #9	68.97%	0.40%
6	Health Plan #6	68.55%	1.23%
7	Health Plan #5	68.34%	4.53%
8	Health Plan #10	67.36%	0.00%
9	Health Plan #7	67.02%	1.51%
10	Health Plan #1	67.00%	3.82%





# **Quality Credit 10-year History**





# **Current Scoring Items**

# NCQA CAHPS Rating of health plan CIS #3 NCQA HEDIS IMA #2



Flu Vaccine



AMM



**CWP** 

PPC timeliness of prenatal care СВР

FUA

PPC postpartum control BCS

HBD HbA1c (<8.0%)

AAB

IET

CCS

**BPD** 

(<140/90

mmHg)

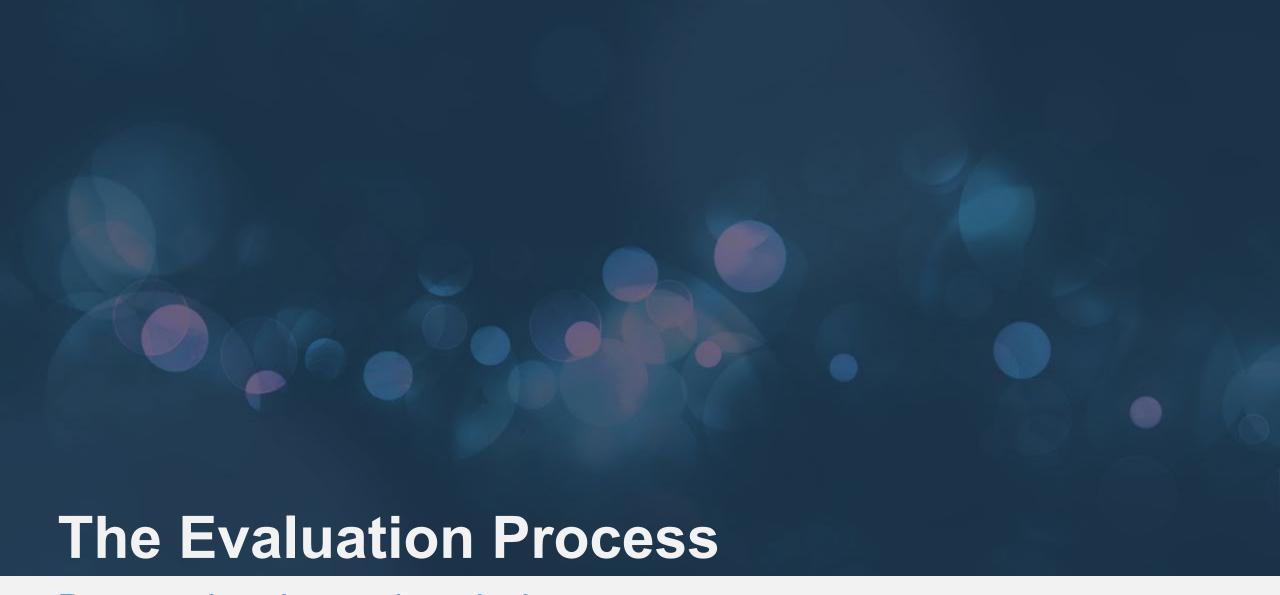
AMR



## Rationale for Revisions

- Rate setting timeline
- Include GHIP member-specific data
  - NCQA-certified HEDIS measures added in DAISI
- Alignment with Triple Aim





Data exploration and analysis



### **Evaluation Process**

**Current HEDIS** measures from DAISI

> Only breast and cervical cancer screens usable at this time

Other HEDIS and non-HEDIS measures from DAISI

> Future potential measures identified



# Resulting Changes

#### Continue

 Existing HEDIS and CAHPS measures from NCQA submissions

#### Substitute

- DAISI-based cancer screening rates
  - Breast cancer
  - Cervical cancer

#### Remove

 Childhood Immunization Status Combo #10





**BCS** and **CCS** Substitution



# Step 3 – Scoring and Ranking

DAISI BCS and CCS Sub Health Plan	DAISI BCS and CCS Sub Final Total	2021 Rank	Original NCQA Health Plan	Original NCQA Final Total
Health Plan #3	71.15%	1	Health Plan #3	71.35%
Health Plan #6	70.47%	2	Health Plan #6	70.81%
Health Plan #5	68.89%	3	Health Plan #5	69.09%
Health Plan #2	68.64%	4	Health Plan #2	68.93%
Health Plan #8	68.54%	5	Health Plan #8	68.70%
Health Plan #7	67.58%	6	Health Plan #7	67.71%
Health Plan #9	65.93%	7	Health Plan #9	66.03%
Health Plan #1	65.36%	8	Health Plan #1	65.38%
Health Plan #4	62.23%	9	Health Plan #4	64.54%

DAISI BCS and CCS Sub Final Total	2022 Rank	Original NCQA Health Plan	Original NCQA Final Total
71.12%	1	Health Plan #3	71.24%
70.67%	2	Health Plan #5	70.90%
69.71%	3	Health Plan #2	69.82%
69.05%	4	Health Plan #6	69.73%
69.00%	5	Health Plan #8	68.97%
68.41%	6	Health Plan #7	68.55%
68.40%	7	Health Plan #1	68.34%
67.15%	8	Health Plan #9	67.02%
67.07%	9	Health Plan #4	67.00%
	and CCS Sub Final Total 71.12% 70.67% 69.71% 69.05% 69.00% 68.41% 68.40% 67.15%	and CCS Sub       2022 Rank         Final Total       1         71.12%       1         70.67%       2         69.71%       3         69.05%       4         69.00%       5         68.41%       6         68.40%       7         67.15%       8	and CCS Sub         2022 Rank         Original NCQA Health Plan           71.12%         1         Health Plan #3           70.67%         2         Health Plan #5           69.71%         3         Health Plan #2           69.05%         4         Health Plan #6           69.00%         5         Health Plan #8           68.41%         6         Health Plan #7           68.40%         7         Health Plan #1           67.15%         8         Health Plan #9

<sup>\*\*</sup>New plan excluded from analysis

Rankings remained consistent between the two methods in both years analyzed



## Feedback from Health Plans

Council on Health Program Improvement Meeting

#### Data review and feedback

- BCS: small differences (0.3-3.64%)
- CCS: small to moderate differences (1.06-10.94%)

#### Rate setting discussions

Wisconsin Association of Health Plans

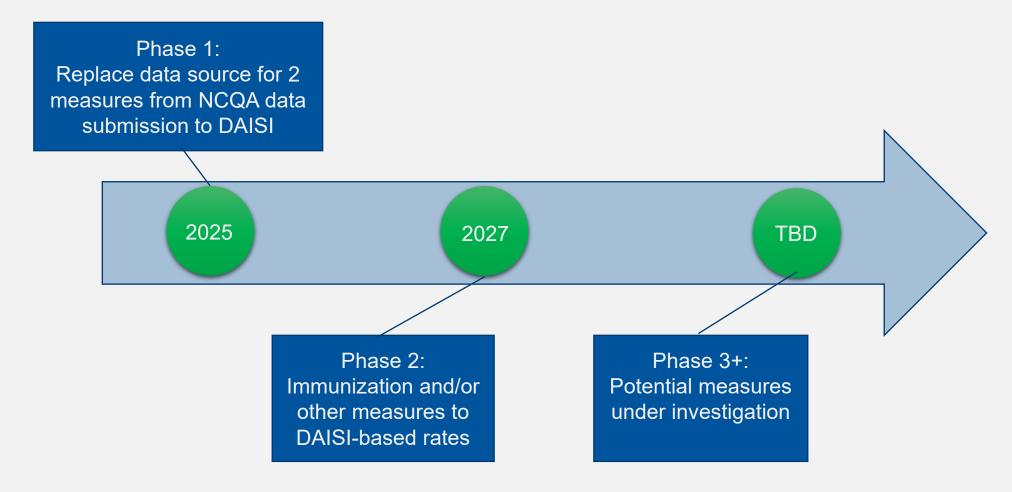


# Plan Year 2025 Scoring Items

**NCQA HEDIS NCQA CAHPS DAISI HEDIS** Rating of BCS CIS #3 IMA #2 COL health plan **BPD** HBD HbA1c Coordination (<140/90 **CWP CBP** CCS (<8.0%)of care mmHg) **AMM FUH FUA AAB** Flu Vaccine PPC PPC **IET** timeliness of postpartum prenatal care control



# **Quality Credit Program Future**





# Future Potential Measures Under Evaluation

#### Plan performance and customer experience

- Health risk assessment Well WI to replace CAHPS measures
- Performance measures call and response times reported by plans

#### Cost/value measures

- Per member per month (net pay or allowed amount)
- Low value care

#### Well-WI

#### Area deprivation index

• Minimize/eliminate preventative differences between ADI groups

#### Z-code usage

Set benchmark

#### ETF member immunization measures

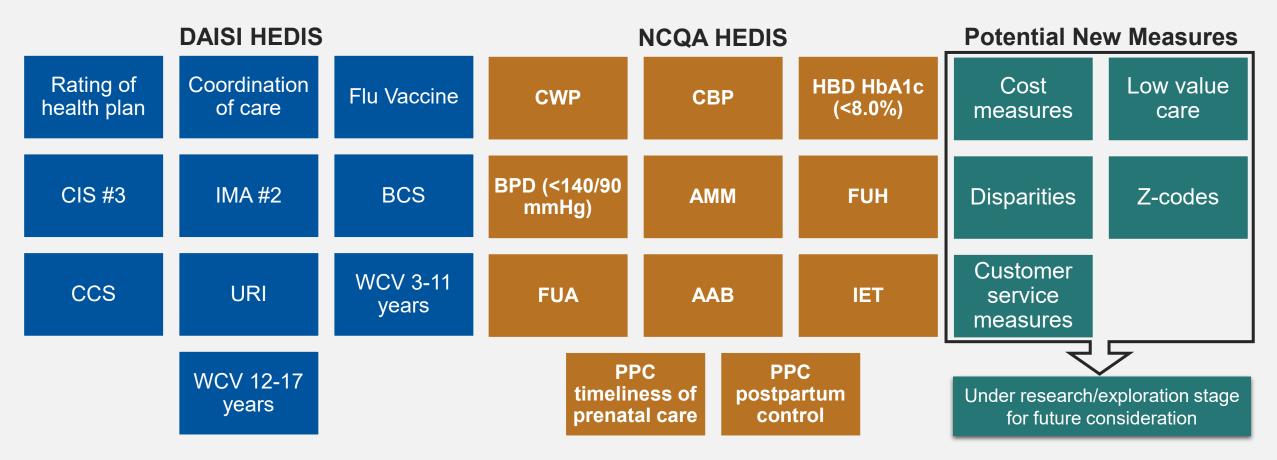
Childhood, adolescent, and flu vaccination

#### WCHQ Initiatives

Disparities, maternal and child health, obesity, antibiotics, asthma



# Phase 3 and Beyond: Possible Scoring Items





# Questions?

# Thank you











608-266-3285