

AGENDA

- Delta Dental Overview
- Plan Design Review
- Demographics & Utilization
- Oral Health & Wellness



Delta Dental Company Values



Plan Design Review



Benefit Plan Design	Delta Dental PPO™	Delta Dental Premier™	Non-Contracted Dentist
Individual Annual Maximum	\$1,000	\$1,000	\$0
Deductible	\$0	\$0	\$0
Diagnostic & Preventive Services Exams, Cleanings, Fluoride Treatments, X-rays, Sealants	100%	100%	0%
Basic Restorative Services Fillings, Periodontal Maintenance Extractions - nonsurgical	100% 90%	100% 90%	0%
Orthodontic Services Up to age 19	50% \$1,500 Lifetime Max	50% \$1,500 Lifetime Max	0%
Additional Features	EE	-	

Refer to the Summary Plan Description (SPD) for any limitations or exclusions that may apply. Complete benefit information can be found in the SPD. If there are any discrepancies between information found here and the contract, the contract shall govern.

^{*}Deductible applies.

UDB CHANGES

2021:

No changes except deductible waiver on supplemental dental & wellness program credit for preventive dental

2022:

Add white posterior fillings

2023 & 2024:

No changes



Demographics & Utilization



CLAIMS BY COVERAGE CATEGORY

Category	2022		2021	
	Amount Paid	Amt Paid PMPM	Amount Paid	Amt Paid PMPM
Diagnostic	\$21,161,023	\$8.66	\$21,101,650	\$8.61
Preventive	\$18,445,856	\$7.55	\$18,358,223	\$7.49
Routine Fillings	\$11,901,927	\$4.87	\$10,448,310	\$4.26
Oral Surgery	\$1,816,046	\$0.74	\$1,943,872	\$0.79
Root Canals	\$1,175	\$0.00	\$1,870	\$0.00
Gum Disease Treatment	\$2,883,075	\$1.18	\$2,688,614	\$1.10
Crowns/Onlays	\$138	\$0.00	\$0	\$0.00
Bridges & Dentures	\$0	\$0.00	\$0	\$0.00
Orthodontics	\$2,771,198	\$1.13	\$2,972,426	\$1.21
Total	\$58,980,439	\$24.14	\$57,514,964	\$23.46

CLAIMS UTILIZATION & NORMATIVE DATA

Metric Primary Subscribers	2022 94,406	2021 94,352	Delta Dental Normative Data
Member utilization rate (treatments)	5.1	5.1	4.6
Member utilization rate (visits)	1.9	1.9	1.8
Percent of members with claims	75.3%	74.3%	70%
% Members/Annual Max Used	3.6%	2.9%	3.0%
Average Member Age	39.6	39.4	35.7
Gender (F/M)	52%/48%	52%/48%	50%/50%

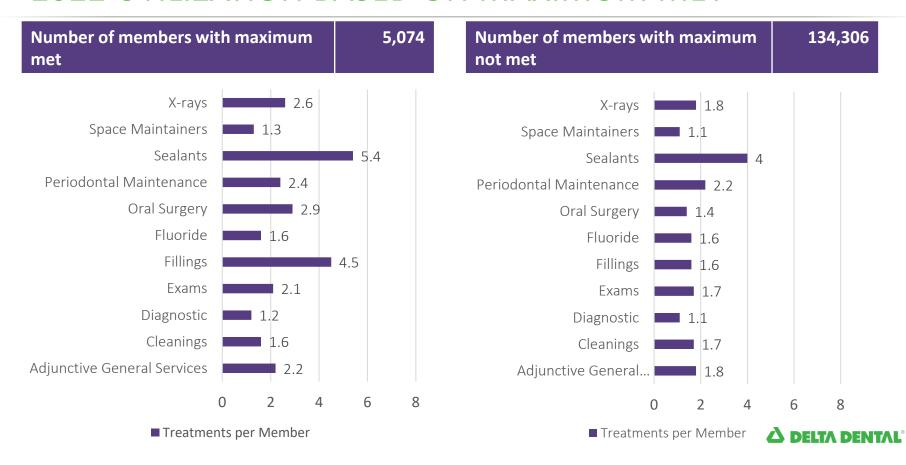


FILLING UTILIZATION

Filling Category	% of Total Fillings 2021	% of Total Fillings 2022
Posterior Composite Fillings	69.3%	71.4%
Posterior Amalgam Fillings	6.9%	4.8%
Anterior Composite Fillings	23.8%	23.8%



2022 UTILIZATION BASED ON MAXIMUM MET



NETWORK UTILIZATION

Delta Dental Network	2021 Percent of Services	2022 Percent of Services
Delta Dental PPO	69.5%	69.6%
Delta Dental Premier	30.1%	30.0%
Non-Network	0.4%	0.4%



Oral Health & Wellness



THE IMPORTANCE OF A HEALTHY SMILE



More than 90% of all systemic diseases are linked to oral health



MOST COMMON chronic childhood disease



The mouth can be an important early-warning detection for more than

120 diseases & conditions



An untreated cavity can cost you more than

\$2,000

over the course of your life





Condition	Additional Cleaning(s)	Topical Fluoride
Cancer-related Treatments	✓	✓
Weakened Immune Systems	✓	✓
Gum Disease	✓	✓
High-risk Cardiac Conditions	✓	
Kidney Disease	✓	
Diabetes	✓	
Pregnancy	✓	



EBICP - 2022 UTILIZATION

Conditions	Members signed up for EBICP	More than two cleanings in period	Fluoride applications beyond the age limitation
Gum Disease	20,986	5,985	4,443
Diabetes	903	326	-
Pregnancy	232	13	-
High-Risk Cardiac Conditions	98	34	-
Weakened Immune System	185	60	50
Kidney Disease	25	7	-
Cancer Related Chemotherapy and/or Radiation	193	49	76
Total	22,622	6,474	4,569



SUPPLEMENTAL DEDUCTIBLE WAIVER UTILIZATION

	2022			
Plan	Number of Members Eligible for Waived Deductible	Amount of Deductible Eligible to be Waived	Number of Members with Deductibles Waived on 2022 Claims	Deductible Savings on 2022 Claims
Select Plan	13,171	\$1,340,600	1,611	\$163,300
Select Plus Plan	50,365	\$1,282,625	10,503	\$267,075
Total	63,536	\$2,623,225	12,114	\$430,375



GOOD ORAL HEALTH PROFILE



45% 83,524 members

Peers 38% 18% above peers

These members had preventive care only

Moderate



Peers 17% 12% above peers

These members primarily had preventive care and treatment

Serious



Peers 12% 8% below peers

These members had emergency care only or extensive care

No Visit



46,204 members

Peers 32% 22% below peers

These members had no dental claims

- Executive, Legislative, and Other General Government Support
- 2500+ members



^{*}Peers are 71 groups similar to ETF, nationwide:

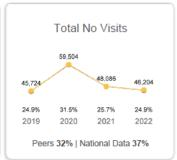
No Visit Members



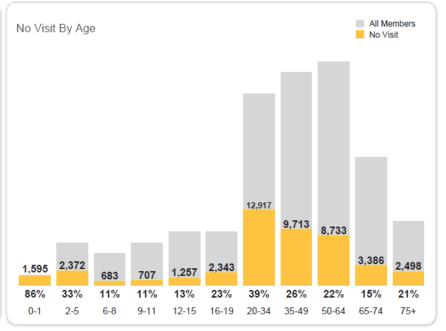
28,258 members have not seen a dentist for two years and may be at increased risk

- **13,444** are employees
- 23,963 are adults
- **4,295** are children









ORAL-HEALTH RISK ASSESSMENT

- Helps assess personal risk of dental disease
- Makes suggestions to correct existing problems and prevent future disease





TELEDENTISTRY COVERAGE

- Members can access services through their provider or virtual visits delivered by Teledentistry.com
- Teledentistry can help members:
 - With dental emergencies that want to avoid the ER or don't have an established provider
 - Consult with a provider without leaving home or when traveling
 - Access a provider 24/7 and 365 days a year
- Learn more and FAQ available at www.deltadentalwi.com/teledentistry

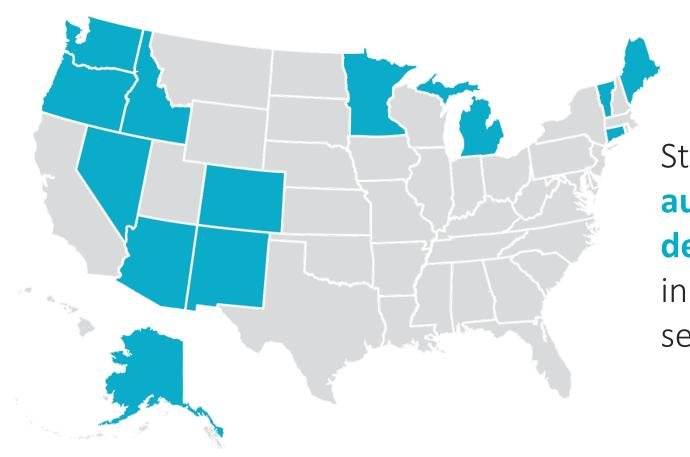


IThis service supplements your current plan coverage and should be used after business hours, holidays and weekends, or when your regular dentist is unavailable. A virtual visit delivered by TeleDentistrycom is counted as a problem-focused examination (0.0140)

Æ-prescriptions are not available internationally

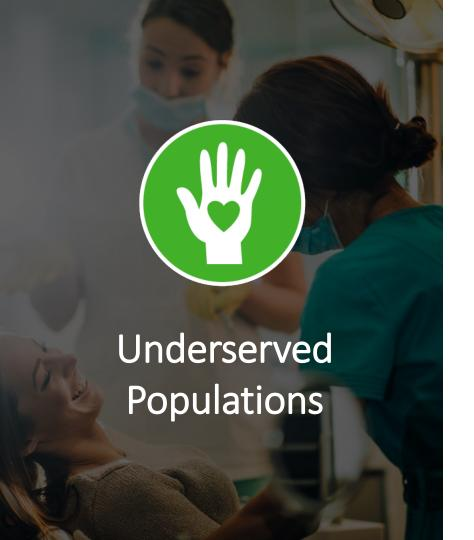


deltadentalwi.com



States that have authorized dental therapy in some or all settings





Not only do we have the strongest national networks, but we are also doing our part to ensure ongoing access into the future, especially in rural communities.



Delta Dental is **trusted by more employers** than any other dental benefits provider and is **committed to the oral health and whole-body wellness** of your employees.

Thank you for partnering with us.



Thank You

