

Joint Meeting of the Employee Trust Funds, Teachers Retirement, and Wisconsin Retirement Boards

Anne M. Boudreau, Deputy Administrator

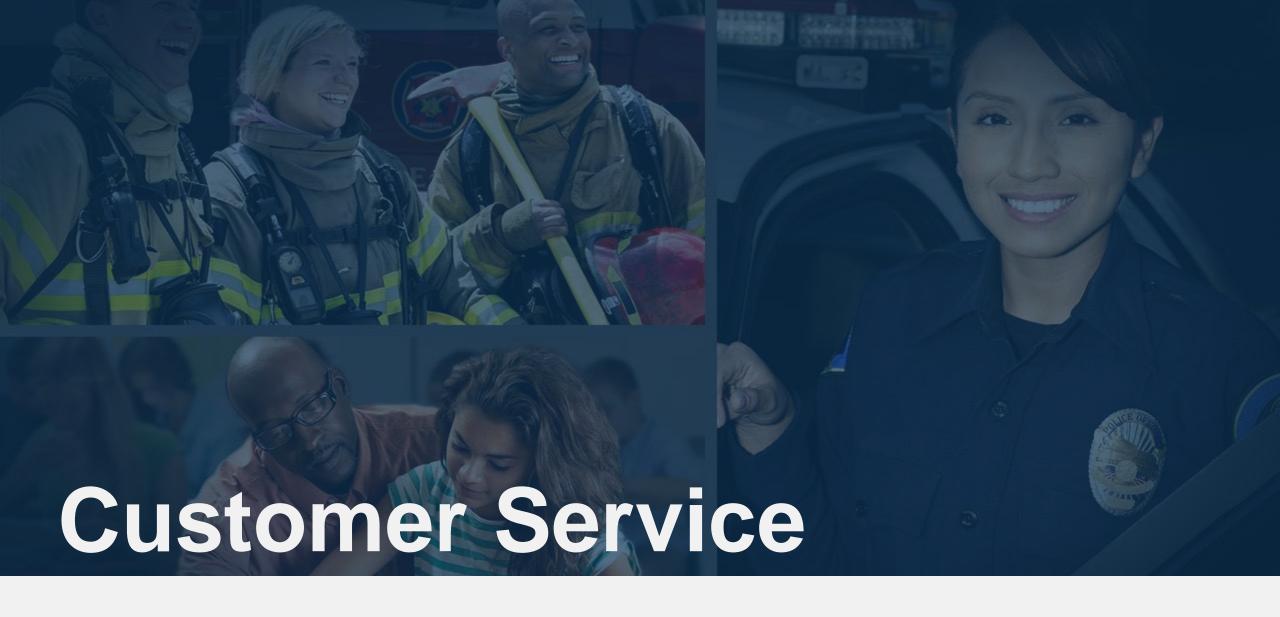
Division of Retirement Services



Stable First Quarter

- Typical member call volume
 - ↑ Average answer speed as quarter progressed
- > 5,300 members served through retirement sessions and presentations
- Members shifting to new delivery methods
 - Virtual appointments & quick service
- Retirement applications relatively steady
 - ↑ Retirement estimate requests





Call Volume Similar to Last Year



Typical † in wait times as quarter progresses

Prior Years - Quarter 1 Totals							
	2017	2016	2015	2014	2013		
Email	4,124	4,163	4,152	3,636	3,787		
Calls	48,277	50,756	50,365	48,138	46,473		

New Outreach Services Started

Individual Retirement Sessions – 2,204		
Members Served	2,204 (+331)	
Breakdown by Interaction Type:		
- With an in-person appointment	1,015 (-141)	
- With a virtual appointment	40 (+40)	
- Without an appointment	284 (-433)	
- Via Quick Service	865 (+865)	

Small Group Retirement Sessions – 72		
Members Served	585 (-53)	
Average number per session	8	

Webinar Presentations – 56		
Members Served	1,729 (-396)	
Average number per session	31	

Field Presentations – 9			
Members Served	803 (-1,185)		
Average number per session	89		


Rehired Annuitant Elections 1



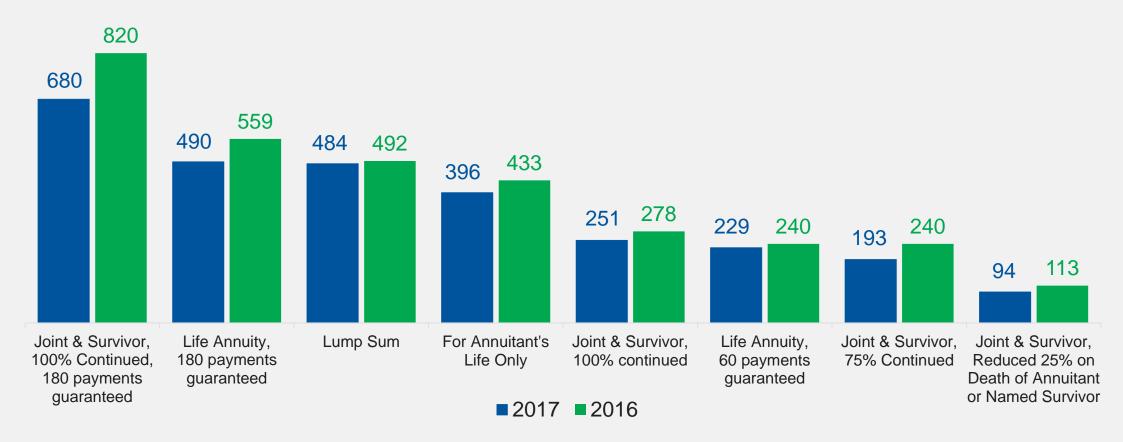


First Quarter	2017	2016	2015
Military Service Affidavits	2	24	8
Domestic Partner Affidavits	125	187	150
Rehired Annuitant Elections	930	720	537
Beneficiary Designations	5,649	6,140	5,181
Total	6,706	7,071	5,876





Annuity Selections Consistent



Retirement Estimate Requests

Trending Slightly 1



Retirement Applications

On Pace With Previous Years





Thank you











608-266-3285