

Joint Meeting of the Employee Trust Funds, Teachers Retirement, and Wisconsin Retirement Boards

Anne M. Boudreau, Deputy Administrator

Division of Retirement Services



First Quarter

Calls



Answer speed as quarter progressed

Education



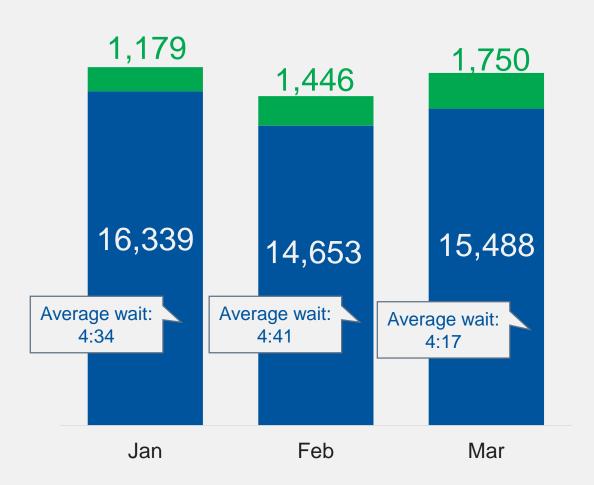
Retirement







Call Volume Over Last Year



Wait times remained high for entire quarter.

Prior Years - Quarter 1 Totals							
	2018	2017	2016	2015	2014		
Email	4,375	4,124	4,163	4,152	3,636		
Calls	46,480	48,277	50,756	50,365	48,138		

Member Sessions Since Last Year

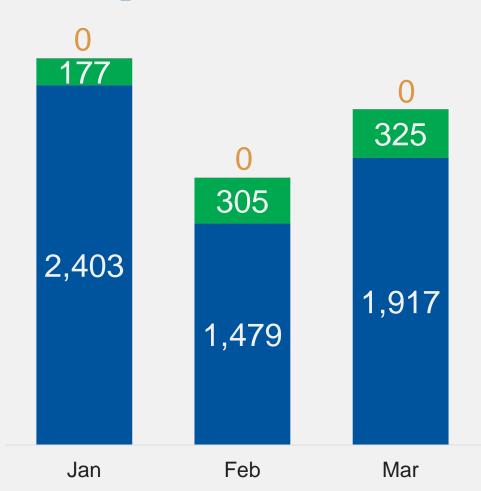
Individual Retirement Sessions: 2,640			
Members Served	2,640 (+436)		
Breakdown by Interaction Type:			
- With an in-person appointment	1,010 (-5)		
- With a virtual appointment	232 (+192)		
- Without an appointment	84 (-200)		
- Via Quick Service	1,314 (+449)		

Small Group Retirement Sessions: 80		
Members Served	675 (+90)	
Average number per session	8	

Webinar Presentations: 43		
Members Served	1,977 (+248)	
Average number per session	46	

Field Presentations: 15		
Members Served	814 (+11)	
Average number per session	54	

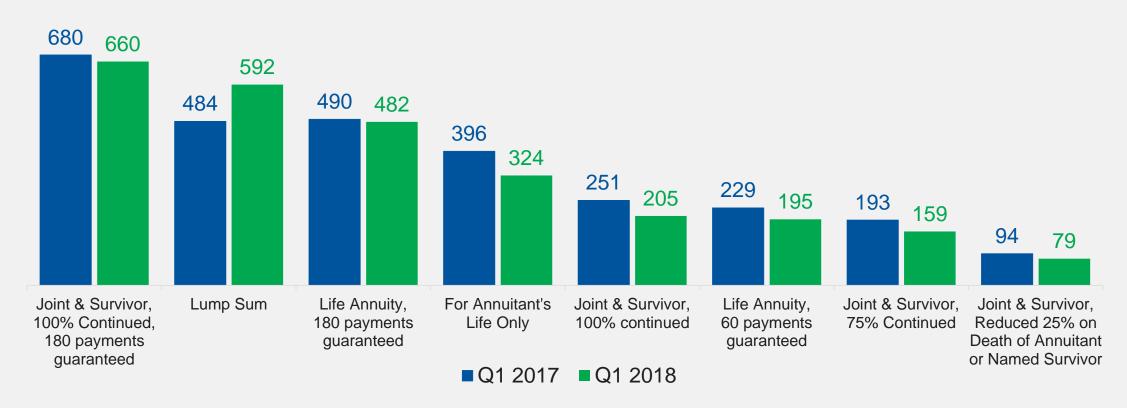
Requests In Q1



First Quarter	2018	2017	2016
Military Service Affidavits	6	0	3
Domestic Partner Affidavits	0	102	109
Rehired Annuitant Elections	807	910	927
Beneficiary Designations	5,799	7,752	6,706
Total	6,612	8,764	7,745



More Lump Sum Retirements Than First Quarter Last Year



Retirement Estimate Requests

Trending



Retirement Applications

† Compared With Previous Years





Thank you











608-266-3285