# State Income Continuation Insurance (ICI) 101

Part 2

Jake Spielbauer

**Employer Services Section** 



## State ICI 101 Learning Objectives

Define ICI

Identify benefit amounts

Determine eligibility criteria

Explain enrollment options

Detail how coverage terminates

Explain
Elimination
Periods

Differentiate
General State &
UW Faculty/Acad.
Staff premiums


Describe filing claims and return to work

Resolve employer errors



## Premiums: General State Employees

(NOT UW Faculty and Academic Staff)



#### Premium Category

Accumulated Sick Leave Hours



#### Monthly Earnings

- Previous annual salaryRounded up, divided by 12

## **General State Premium Category**

(NOT UW Faculty and Academic Staff)

#### Category 3

- Available if saved 80+ Sick Leave hours
- Prorated for part-time

### Categories 4-6

Once reached, status is permanent



### General State Employee Example

(NOT UW Faculty and Academic Staff)



Sick Leave: 548 hours

Last Year Salary: \$50,782



/ 12



**Employee Share of Monthly Premium Rates for Standard Coverage** (Except UW Faculty & Academic Staff) nimum Sick Leave Hour 184 520 1040 23-64 65-90 Less than footnote More than 23 days 130 days days below days days 2.22 11.40 2.72 1.40 0.00 600.99 1.64 601.00-700.99 13.70 3.23 0.88 0.00 800.99 1.90 1.01 0.00 4.22 2.15 2.41 1,001.00-1,100.99 28.99 22.04 2.64 1.42 1,101.00-1,200.99 32.00 5.65 2.88 1.55 0.00 1,300.99 34.67 26.03 6.14 3.14 1,201.00-0.00 3.40 1,400.99 37.66 28.39 6.62 1.81 1,301.00-0.00 1.401.00-40.32 30.36 7.13 3.65 1.94 1,500.99 0.00 1.501.00-1.600.99 43.01 32.35 7.63 3.90 2.08 0.00 1,601.00-1,700.99 45.95 34.70 8.12 4.15 2.22 0.00 1.701.00-1.800.99 48.62 36.68 8.62 4.40 2.35 0.00 1.801.00-1.900.99 51.65 38.69 9.11 4.66 2.48 0.00 1,901.00-2,000.99 54.29 40.72 9.59 4.91 2.62 0.00 2.001.00-2,100.9 43.03 10.09 5.16 2.101.00-2.200.99 59.60 44.66 10.56 5.40 2.88 2,201.00-2,300.9 62.63 47.04 11.04 5.65 2.301.00-5.92 2,400.9 65.30 49.01 11.56 3.14 2.401.00-12.04 2.500.99 67.94 50.99 6.14 3.28 0.00 2,501.00-70.96 53.33 12.53 6.41 3.42 2,600.9 2.601.00-73.63 55.28 13.03 6.66 2,700.99 2,701.00-76.61 57.35 6.92 0.00 2 800 9 2,801.00-2,900.99 79.25 59.33 14.03 7.16 3.82 2,901.00-3,000.99 81.89 14.47 7.40 3.001.00-3.100.99 84.59 14.95 7.64 3.101.00-3.200.99 87.22 15.44 7.90 4.21 0.00 3,201.00-3,300.99 15.96 8.16 3.301.00 3,400,99 8 4 1 8.64 3,401.00-3,500.99 71.64 16.90 98.26 8.89 3,501.00-3,600.99 73.64 17.40 0.00 17.89 3,601.00-3,700.99 101.26 9.14 4.87 0.00 3,701.00-3.800.99 103.88 77.96 18.37 9.40 5.02 0.00 3,801.00-106.90 79.96 18.88 9.64 5.15 0.00 3,900.99 3,901.00-4,000.99 109.52 81.94 19.37 9.90 5.28 0.00 4,001.00-4,100.99 112.20 84.28 19.86 10.15 5.41 0.00 5.54 0.00 4,201.00-4,300.99 88.57 20.84 10.66 5.69 0.00 5.82 0.00 5.94 0.00 4.501.00-4,600,99 94.97 22.30 11.39 6.08 4.601.00-96.94 6.22 4,701.00-131.56 98.93 11.90


Income Continuation Insurance – January 24, 2022

## Premiums: UW Faculty & Academic Staff



#### Length of Elimination Period

Longer Elimination Period = Lower Premium



#### Length of State Service

Two categories: ± One year



#### Monthly Earnings

- Previous annual salary
- Rounded up, divided by 12



#### **UW Faculty & Academic Staff Example**



Elimination Period: 125 days

Last Year Salary: \$55,082

\$55,082 **≈** \$56,000



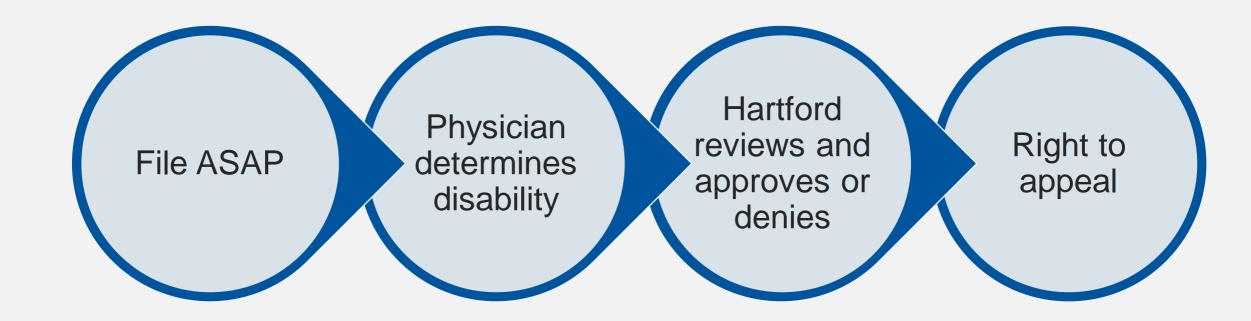
= \$4,667/ month ->



**Employee Share of Monthly Premium Rates for Standard Coverage UW Faculty & Academic Staff Only** Premium Category **Elimination Period in Calendar Days** 30 Days 90 Davs 125 Davs 180 Days 90 Days 125 Days 5.42 501.00-13.55 7.24 6.62 4.99 2.24 1.62 0.00 600.99 700.99 15.90 7.97 6.01 2.58 1.96 0.00 701.00 800.99 18.37 6.83 11.54 2.30 0.00 900.99 20.88 11.23 7.63 13.24 2.66 0.00 901.00-1,000.99 23.22 11.62 8.63 14.60 3.70 2.99 0.00 1,100.99 12.82 9.47 15.90 4.25 3.35 0.00 1,200.99 13.97 10.33 17.54 4.58 3.62 0.00 1,300.99 19.25 4.00 0.00 1.600.99 6.28 1.700.99 21.40 25.21 4.99 1,800.99 20.93 15.64 7.26 5.29 0.00 22.27 16.66 1.900.99 28.15 7.26 5.62 0.00 2.000.99 47.38 25.38 23.44 17.45 29.93 7.93 0.00 2,100.99 24.77 18.53 8.20 0.00 19.30 8.59 6.31 0.00 2,300.99 20.14 34.52 8.90 6.60 0.00 2.301.00-2.400.99 28.27 20.94 36.18 9.58 7.33 0.00 29.26 21.98 37.50 9.92 7.27 0.00 2,500.99 2.600.99 33.06 30.40 22.79 39.17 10.26 7.61 0.00 23.84 10.51 31.73 40.46 0.00 34.12 25.48 11.56 8.64 3.000.99 71.51 26.30 11.89 8.95 0.00 39.54 36.25 27.26 12.26 8.99 0.00 3.200.99 40.73 37.73 28.12 48.18 12.61 9.61 0.00 42.06 38.74 29.14 12.92 3,300.99 49.49 9.61 0.00 3,400.99 43.21 39.94 29.95 51.20 13.27 0.00 44.39 41.05 30.82 10.25 0.00 3.501.00-3.600.99 45.86 42.22 31.62 54.19 14.24 10.60 0.00 43.56 14.54 0.00 3,700.99 47.17 32.63 55.46 10.94 3,800.99 48.38 44.76 33.46 57.17 14.93 11.30 0.00 45.74 34.44 47.20 4.100.99 48.40 61.81 16.27 12.30 4.200.99 12.61 4,300.99 50.74 37.94 64.68 16.90 12.79 0.00 56.20 4,400.99 105.10 52.04 38.80 66.30 17.40 13.25 0.00 53.22 17.78 0.00

Income Continuation Insurance – January 24, 2022

## Filing Claims



#### Return to Work

## Requires physician release

 Specifies number work hours

#### Full-time

ICI benefit terminates

#### Part-time


- Earnings offset 75%
- Ex.: \$1,000
   part-time
   earnings =
   \$750
   reduction to
   ICI benefit

## Refusal to return

Benefit
 offset
 amount
 cleared to
 work



### **Employer Error**



Employer errors... happen

## **Employer Error Eligibility**

#### Eligible Employer Error

#### Ineligible Employer Error

Employer doesn't offer re-enrollment after LOA

Employer neglected to offer enrollment opportunity

Employee submits app late

Employee cancels more coverage than intended

Employee notified of coverage, but doesn't report discrepancies



## **Employer Error Letter**

What is the exact nature of the error?

What
evidence
shows the
employer
was
responsible
for the error?

What caused the error?

How and when was the error discovered?

What was done once the error was discovered?

What corrective action has the employer put in place?

Consult ICI manual for more guidance



## Steps to Take: Employer Error

Begin premium deductions...

- When application is filed
- Filed under Employer Error provision

If coverage is denied...

• Employer refunds premium deductions

If coverage is approved...

Effective 1<sup>st</sup> of month following receipt

If employee paid premiums within 60 days of eligibility...

Coverage backdated to 1st of month for first premium

## Thank you











608-266-3285